

Financial Disclosures

- Speaker Bureau
 - Tepezza
 - Kerecis

Goals

- What we are doing
- Why we are doing it
- Considerations while there and thereafter

Goals

- What we are doing
- Why we are doing it
- Considerations while there and thereafter



































































































Mission

The Dean McGee Eye Institute is dedicated to serving all Oklahomans and the global community through excellence and leadership in patient care, education, and vision research.





Mission

The Dean McGee Eye Institute is dedicated to serving all Oklahomans and t leadership in patient care, education, and vision research.



1.1 billion people live with vision loss

In 2020, the global population was 7.79 billion.²

43 million people

are **blind** (crude prevalence: 0.5%).

295 million people

have moderate to severe vision impairment (crude prevalence: 3.7%).

258 million people

have mild vision impairment (crude prevalence: 3.3%).

510 million people

have **near vision impairment** (crude prevalence: 6.5%)

^{2.} United Nations Department of Economic and Social Affairs Population Division. World Population Prospects 2019: Highlights. (2019)

Countries with the highest vision loss rates

Country	Blindness	Moderate to severe	Mild	Near	Total
Tanzania	1.1%	3.2%	4.5%	16.3%	25.1%
Niger	1.2%	3.6%	4.8%	13.2%	22.8%
Zimbabwe	0.8%	3.0%	3.7%	15.2%	22.8%
Nepal	0.5%	5.1%	2.8%	18.8%	27.2%
India	0.9%	6.6%	4.0%	11.3%	22.7%
Lesotho	1.1%	2.6%	3.7%	15.1%	22.4%
Eswatini	1.0%	2.5%	3.6%	14.6%	21.7%
South Africa	0.8%	2.3%	3.5%	15.0%	21.6%
Namibia	0.8%	2.5%	3.5%	14.3%	21.1%
Botswana	1.0%	2.4%	3.5%	14.1%	21.0%

^{1.} Bourne, R. et al. Trends in prevalence of blindness and distance and near vision impairment over 30 years: an analysis for the Global Burden of Disease Study. *Lancet Glob. Heal.* (2020) doi:10.2139/ssrn.3582742.

^{2.} United Nations Department of Economic and Social Affairs Population Division. World Population Prospects 2019: Highlights. (2019).

Countries with the highest vision loss rates

Country	Blindness	Moderate to severe	Mild	Near	Total
Tanzania	1.1%	3.2%	4.5%	16.3%	25.1%
Niger	1.2%	3.6%	4.8%	13.2%	22.8%
Zimbabwe	0.8%	3.0%	3.7%	15.2%	22.8%
Nepal	0.5%	5.1%	2.8%	18.8%	27.2%
India	0.9%	6.6%	4.0%	11.3%	22.7%
Lesotho	1.1%	2.6%	3.7%	15.1%	22.4%
Eswatini	1.0%	2.5%	3.6%	14.6%	21.7%
South Africa	0.8%	2.3%	3.5%	15.0%	21.6%
Namibia	0.8%	2.5%	3.5%	14.3%	21.1%
Botswana	1.0%	2.4%	3.5%	14.1%	21.0%

^{1.} Bourne, R. et al. Trends in prevalence of blindness and distance and near vision impairment over 30 years: an analysis for the Global Burden of Disease Study. *Lancet Glob. Heal.* (2020) doi:10.2139/ssrn.3582742.

^{2.} United Nations Department of Economic and Social Affairs Population Division. World Population Prospects 2019: Highlights. (2019).

Impact on Vision ...

... Impact on life

Impact on vision

- QOL
 - In some studies blindness is a worse fear than cancer
 - Lower rates of workforce production
 - Higher rates of depression and anxiety
- Older populations
 - Social isolation
 - Difficulty walking
 - Increase risk of falls and hip fractures
 - Compounds problems with mobility and cognitive decline

Impact on vision

- QOL
 - In some studies blindness is a worse fear than cancer
 - Lower rates of workforce production
 - Higher rates of depression and anxiety
- Older populations
 - Social isolation
 - Difficulty walking
 - Increase risk of falls and hip fractures
 - Compounds problems with mobility and cognitive decline

Impact on vision

- QOL
 - In some studies blindness is a worse fear than cancer
 - Lower rates of workforce production
 - Higher rates of depression and anxiety

Older populations

- Social isolation
- Difficulty walking
- Increase risk of falls and hip fractures
- Compounds problems with mobility and cognitive decline

Social implications

- Increased rates of violence and abuse
- Bullying
- Sexual violence
- Motor vehicles accidents
- Inability to take care of other medical conditions
 - Unable to read labels of meds etc.

Social implications

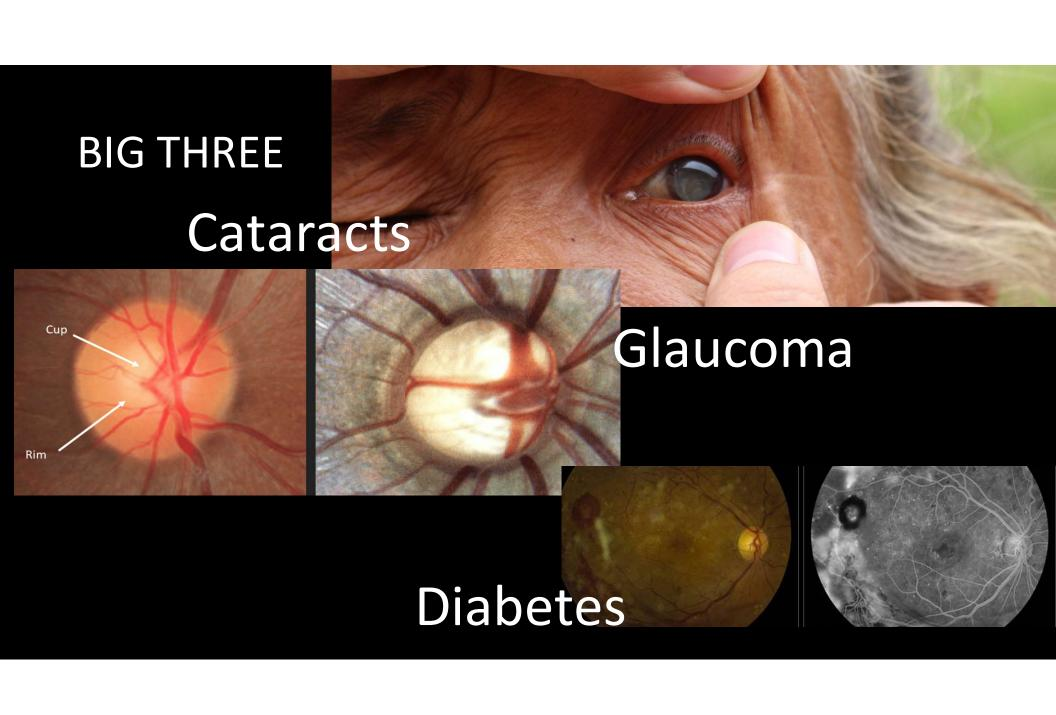
- Increased rates of violence and abuse
- Bullying
- Sexual violence
- Motor vehicles accidents
- Inability to take care of other medical conditions
 - Unable to read labels of meds etc.

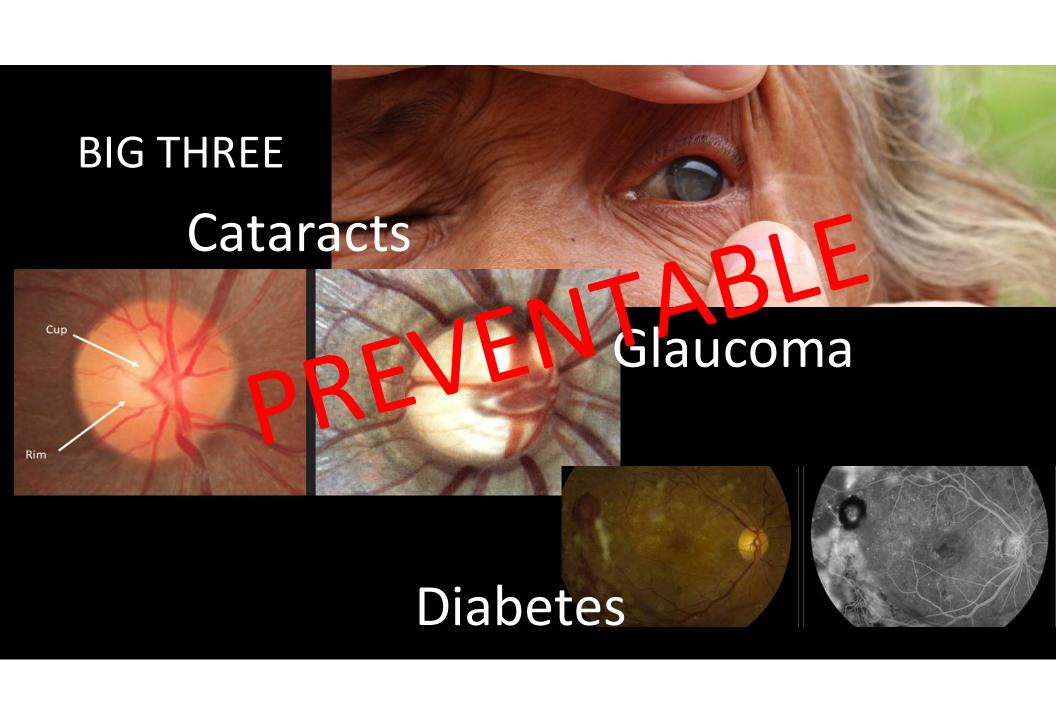
Ripple effect

- Caregivers
 - Much better QOL for those with visual impairment with good family support
- Higher rates of depression and anxiety for caregiver
 - Augmented by lack of finance

Ripple effect

- Caregivers
 - Much better QOL for those with visual impairment with good family support
- Higher rates of depression and anxiety for caregiver
 - Augmented by lack of finance









Bradley K Farris, MD

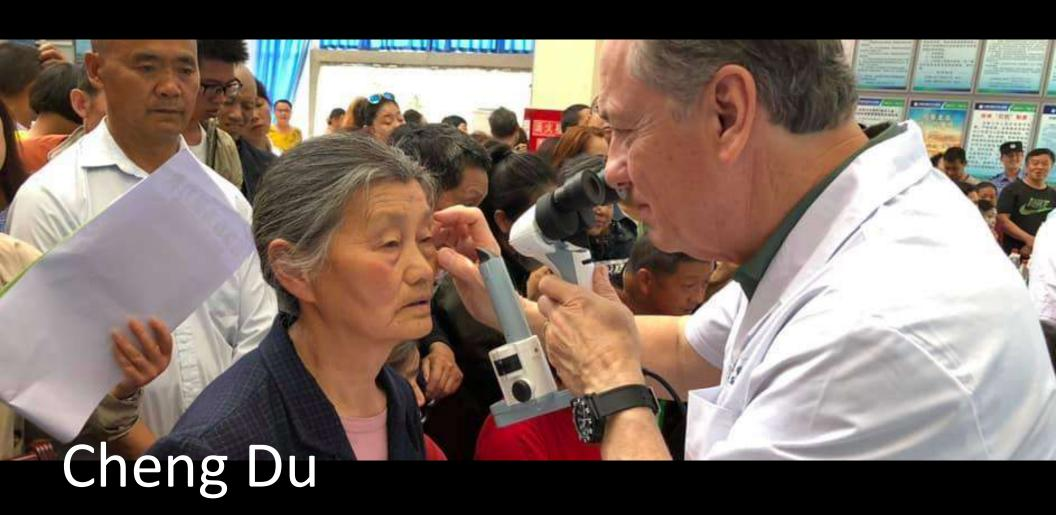
NeuroOphthalmologist



Bradley K Farris, MD

NeuroOphthalmologist

Global Eye Care Specialist










Jonathon Pons, MD


Comprehensive Ophthalmologist



Jonathon Pons, MD

Comprehensive Ophthalmologist

Renaissance Man



Good Shepherd Eye Clinic Siteki, Eswatini



Eye Clinic

Monday, Tuesday, Wednesday, Friday 08h00 to 16h00 (doctors are only available on Wednesday by appointment)

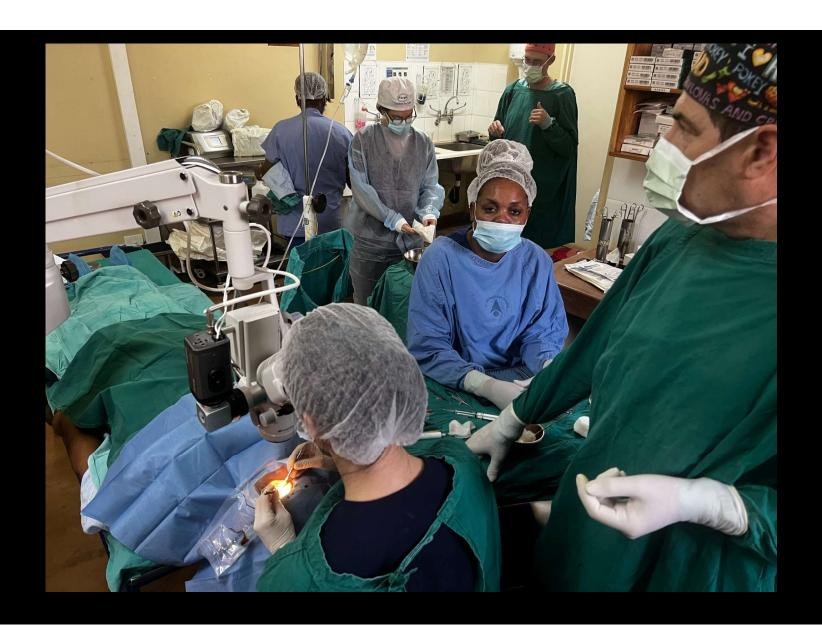
St. Theresa's Eye Clinic Manzini, Eswatini




Eye Clinic

Monday and Friday 08h00 to 16h00 (doctors are only available on Tuesday by appointment)

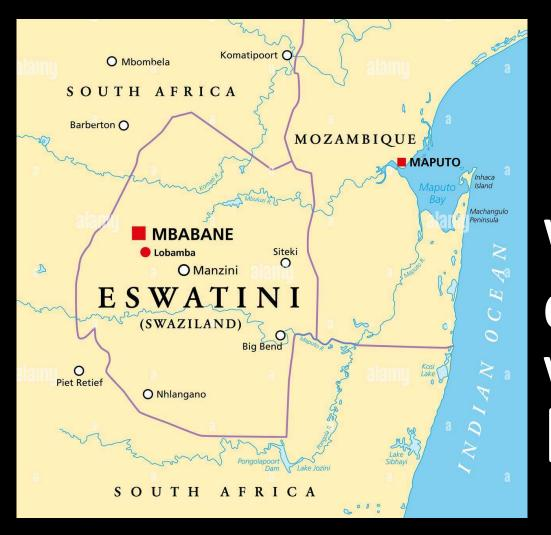








Why do we GO?



What do we BRING?

GIVE



A MAN A FISH AND YOU FEED HIM FOR A DAY

TEACH

A MAN TO FISH AND YOU FEED HIM FOR A LIFETIME

BILITY

Giving some fish



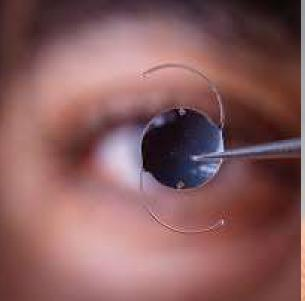
RESOURCES





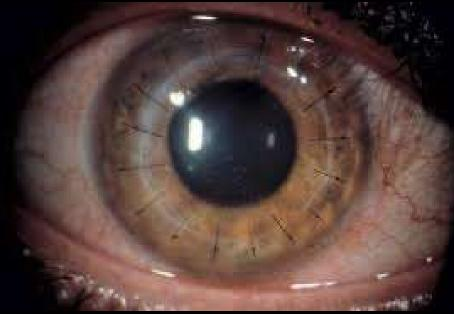














ESTABLISHED CLINICS

VOLUME







REMOTE ACCESS CLINICS



VOLUME

















OPERATE PROVIDING

SUBSPECIALITY SERVICE





PLAN

FOR FUTURE NEEDS









CONNECT WITH THE

PEOPLE

OF ESWATINI

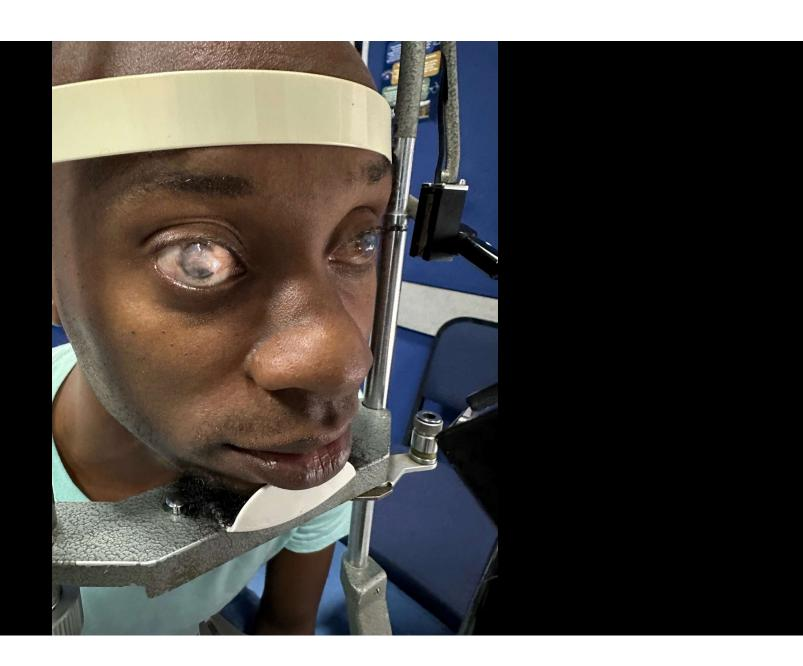






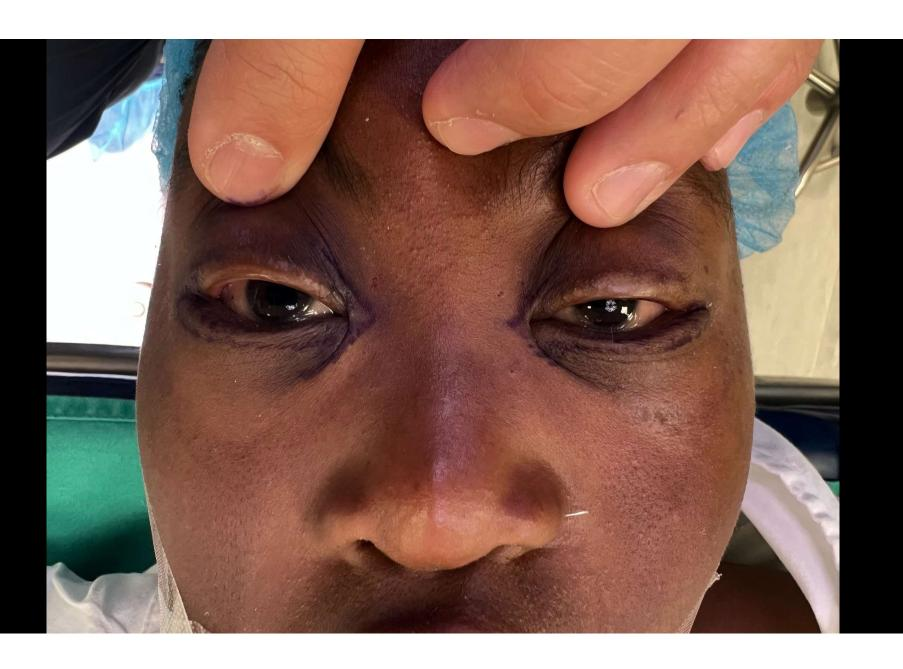






























A CONTRACTOR AND YOU FEED HIM FOR A DAY; A Cancalli AND YOU FISH TO FEED HIM FOR A LIFETIME















